

FEATURES:

- Space saving SOD-882L package
- Ultra low capacitance
- Low leakage current



www.centralsemi.com

DESCRIPTION:

The CENTRAL SEMICONDUCTOR CFTVS5V0BULC is an ultra low capacitance, low leakage, fast response, bi-directional TVS in the space saving SOD-882L surface mount package. This device is designed to protect sensitive equipment connected to high speed data lines against ESD damage.

MARKING CODE: U

APPLICATIONS:

- High speed data line protection ideal for USB 3.1, Thunderbolt and HDMI 2.0 standards
- User interface protection
- Charging/power port protection

MAXIMUM RATINGS: (T _A =25°C)	SYMBOL		UNITS
Peak Power Dissipation (8x20µs)	P _{PK}	14	W
Electrical Fast Transient (IEC 61000-4-4) (5x50ns)	EFT	40	А
ESD Voltage (IEC 61000-4-2, Air)	V _{ESD}	20	kV
ESD Voltage (IEC 61000-4-2, Contact)	V _{ESD}	20	kV
Operating Junction Temperature	ТЈ	-55 to +125	°C
Storage Temperature	T _{stg}	-55 to +150	°C

ELECTRICAL CHARACTERISTICS: (T_A=25°C)

Maximum Reverse Stand-off Voltage	Reverse Breakdown ⁻ Stand-off Voltage Cu		Test Current	Maximum Reverse Leakage Current	Clamping		Typical TLP Clamping Voltage (Note 1)		Typical Dynamic Resistance (Note 1)	Typical Junction Capacitance @ 0V Bias	Maximum Junction Capacitance @ 0V Bias
VRWM	VBR	@ I _T	ΙT	I _R @ V _{RWM}	V _C @	lpp 🛛	V _{CL} @	Ĵ IPP	R _{DYN}	СJ	СJ
v	MIN V	MAX V	mA	nA	v	А	v	А	Ω	pF	pF
5.0	<u> </u>	10	1.0	100	4.4	1.0	15	1.6	2.94	0.2	0.35
5.0	6.0	10	1.0	100	14	1.0	20	3.3			

Note 1: Transmission Line Pulse (TLP) conditions: $Z_0=50\Omega$, tp=100ns

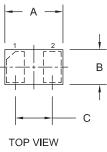
R5 (23-July 2015)





SURFACE MOUNT SILICON **BI-DIRECTIONAL** ULTRA LOW CAPACITANCE TRANSIENT VOLTAGE SUPPRESSOR

SOD-882L CASE - MECHANICAL OUTLINE



DIMENSIONS					
	INC	HES	MILLIMETERS		
SYMBOL	MIN	MAX	MIN	MAX	
А	0.037	0.041	0.95	1.05	
В	0.022	0.026	0.55	0.65	
С	0.026		0.65		
D	0.000	0.002	0.00	0.05	
Е	0.012	0.016	0.30	0.40	
F	0.018	0.022	0.45	0.55	
G	0.008	0.012	0.20	0.30	
SOD-882L (REV:R2)					

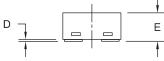
PIN CONFIGURATION



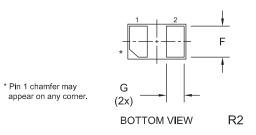
LEAD CODE: 1) Anode 1 2) Anode 2

MARKING CODE: U





SIDE VIEW



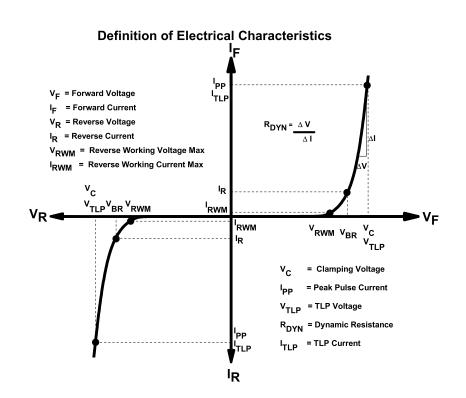


www.centralsemi.com



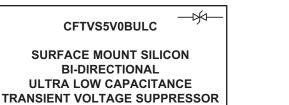
CFTVS5V0BULC

SURFACE MOUNT SILICON BI-DIRECTIONAL ULTRA LOW CAPACITANCE TRANSIENT VOLTAGE SUPPRESSOR



R5 (23-July 2015)

www.centralsemi.com





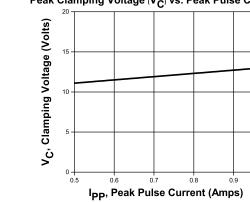
Reverse Voltage Leakage Current 8.40 1,000 V_{BR}, Breakdown Voltage (Volts) I_R, Reverse Current (nA) 8.38 100 8.36 8.34 10 8.32 I_R= 1mA 8.30 | -25 1 + 25 50 75 100 125 50 ò T_A, Ambient Temperature (°C) T_A, Ambient Temperature (°C)

> T_A=25°C f = 1.0 Mhz

Capacitance

V_R, Reverse Voltage (Volts)

TYPICAL ELECTRICAL CHARACTERISTICS



Peak Clamping Voltage (V_C) vs. Peak Pulse Current (I_{PP})

75



0.5

0.4

0.3

0.2

0.1

0.0+0

C, Capacitance (pF)

1.0

R5 (23-July 2015)

V_R=5V

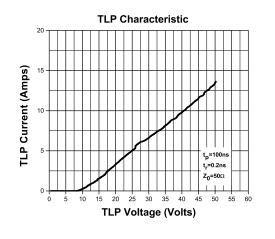
125

100



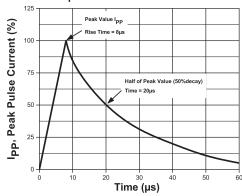
CFTVS5V0BULC

SURFACE MOUNT SILICON BI-DIRECTIONAL ULTRA LOW CAPACITANCE TRANSIENT VOLTAGE SUPPRESSOR



Power & Current Derating





8x20µs Pulse Current Waveform

www.centralsemi.com

Ipp Current Derating in Percentage (%)

Р_{РК}, PeakPower Derating or

125

100

75

50 ·

25

0+

25

50

75

T_A, Ambient Temperature (°C)

100

125

150

R5 (23-July 2015)

OUTSTANDING SUPPORT AND SUPERIOR SERVICES



PRODUCT SUPPORT

Central's operations team provides the highest level of support to insure product is delivered on-time.

- Supply management (Customer portals)
- Inventory bonding
- Consolidated shipping options

- Custom bar coding for shipments
- Custom product packing

DESIGNER SUPPORT/SERVICES

Central's applications engineering team is ready to discuss your design challenges. Just ask.

- Free quick ship samples (2nd day air)
- Online technical data and parametric search
- SPICE models
- Custom electrical curves
- Environmental regulation compliance
- Customer specific screening
- Up-screening capabilities

- Special wafer diffusions
- PbSn plating options
- Package details
- Application notes
- Application and design sample kits
- Custom product and package development

CONTACT US

Corporate Headquarters & Customer Support Team

Central Semiconductor Corp. 145 Adams Avenue Hauppauge, NY 11788 USA Main Tel: (631) 435-1110 Main Fax: (631) 435-1824 Support Team Fax: (631) 435-3388 www.centralsemi.com

Worldwide Field Representatives: www.centralsemi.com/wwreps

Worldwide Distributors: www.centralsemi.com/wwdistributors

For the latest version of Central Semiconductor's **LIMITATIONS AND DAMAGES DISCLAIMER**, which is part of Central's Standard Terms and Conditions of sale, visit: <u>www.centralsemi.com/terms</u>

www.centralsemi.com

